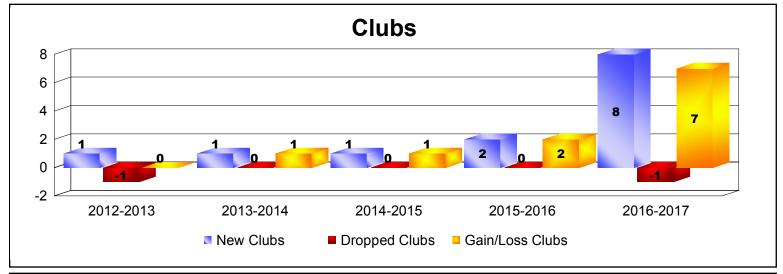
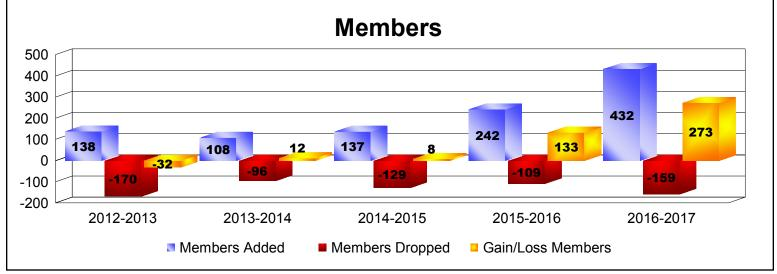
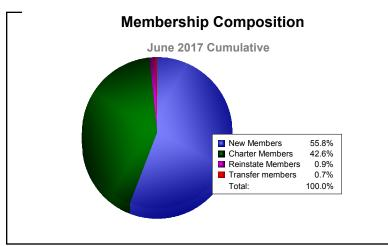
District B 5

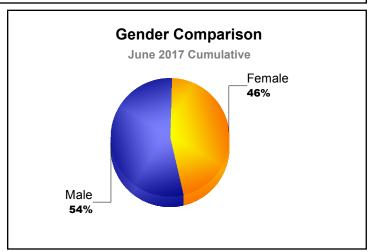
As of June 2017 Cumulative

Year	New Clubs	Dropped Clubs	Gain/ Loss Clubs	New Members	Charter Members	Reinstate Members	Transfer Members	Total Member Added	Total Members Dropped	Gain/ Loss Members
2012-2013	1	-1	0	91	24	20	3	138	-170	-32
2013-2014	1	0	1	79	22	3	4	108	-96	12
2014-2015	1	0	1	92	34	11	0	137	-129	8
2015-2016	2	0	2	190	50	0	2	242	-109	133
2016-2017	8	-1	7	241	184	4	3	432	-159	273
Average	3	0	2	139	63	8	2	211	-133	79









MBR0065 Page 1 of 1 7/21/2017 12:53:05PM